

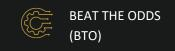
### TYPES OF WALLETS

#### **SYSTEM WALLET EXPLANATION**

There are three wallets in the system, "Credit Wallet", "Profit Wallet", and "Commission Wallet".

- "Credit Wallet" is the wallet that the members deposit.
- "Profit Wallet" is to get trading profits.
- "Commission Wallet" is where you receive Rank Bonus and Affiliate Bonus.

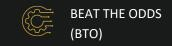




## WITHDRAWAL INFORMATION

- Client can withdraw funds from their account at any time.
- Credit Wallet are credited from your deposited funds
  - You may apply for withdrawal any day, and you will receive your payment two working days later
  - · All withdrawals will be transferred to client's USDT account.
  - All withdrawals are subjected to USD1 + 5% withdrawal fees.
- Minimum amount: \$50
- Maximum amount: \$50,000





# PROFITS SETTLEMENT AND DISTRIBUTION SCHEDULE

- Profits are settled and distributed every morning at 8:00 AM (GMT+8 HongKong Timezone)
- After purchasing the accompanying package, it takes 24 hours to activate.
  For example,

You purchase for package on (GMT+8)	You will receive Trading Chips on (GMT+8)	You will receive Profit on (GMT+8)
January 1st, 7:00 AM	January 2nd, 7:00 AM	January 2nd, 8:00 AM
January 1st, 9:00 AM	January 2nd, 9:00 AM	January 3rd, 8:00 AM

• In other words, the profit for the day is calculated at 8:00 AM GMT+8 time the following day. If you purchase the accompanying package after 8:00 AM GMT+8 time on a given day, you will not be able to earn profit for that day. You will need to wait until the following day to start earning profit.

# Profit Chips System Q&A

#### Q: What is Profit Chips (PC)?

A: Bot uses the PC to trade for you, and you get daily trading profits to your Profit Wallet as PC. You can sell your Profit Chips on the P2P Marketplace any time to get USDT.

#### Q: Why buy the PC Activation Plan?

A: When you purchase a new package, you can activate it with 50% of your PC. The conversion rate for buying PC on the P2P market is 0.975 USDT: 1 PC. Therefore, taking advantage of PC will allow you to enjoy more benefits.

#### Q: How to buy PC?

A: Members deposit USDT to Credit Wallet. Buy PC in the BTO P2P Marketplace.

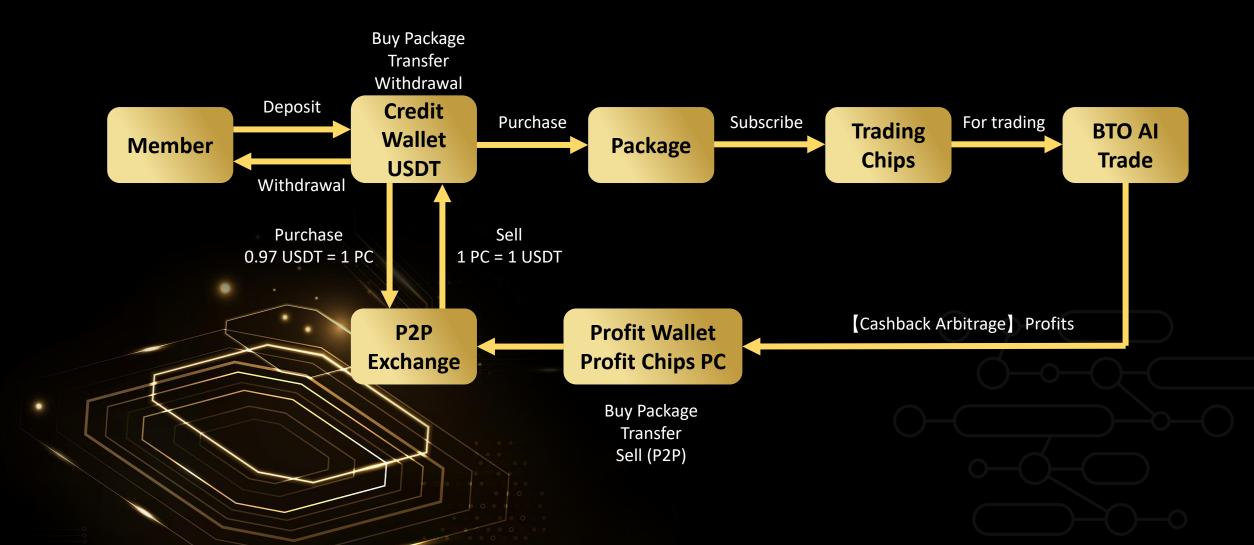
#### Q: How to sell PC?

A: In the BTO P2P marketplace, you can click to sell your PC. Many members and customers on the platform will trade with you to redeem your PC. After a successful trade, you will get USDT in your Credit Wallet.

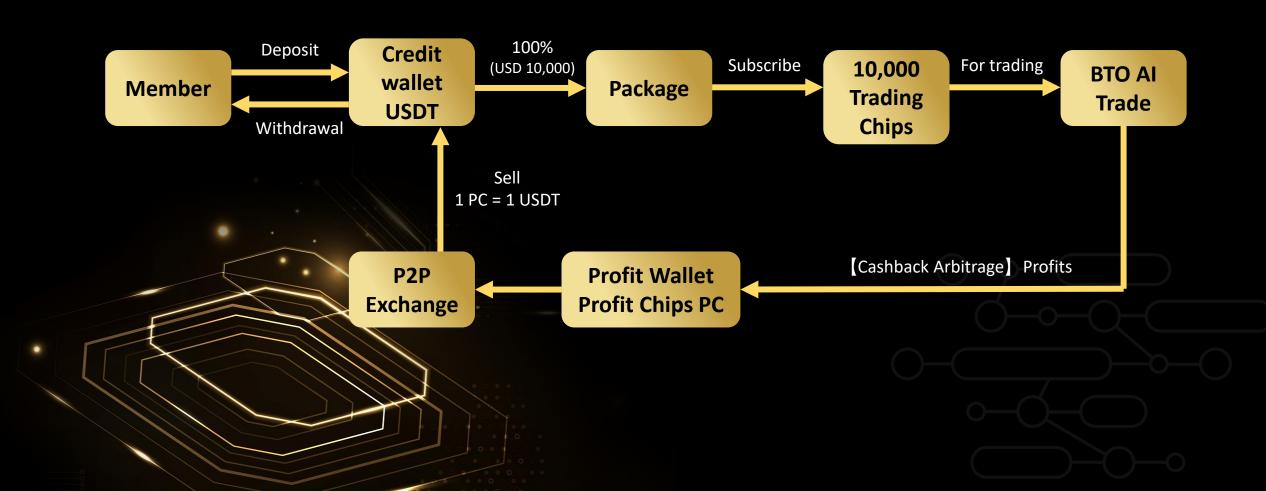
#### Q: How to swap PC to USDT?

A: You can sell your PC as USDT on the BTO P2P Marketplace.

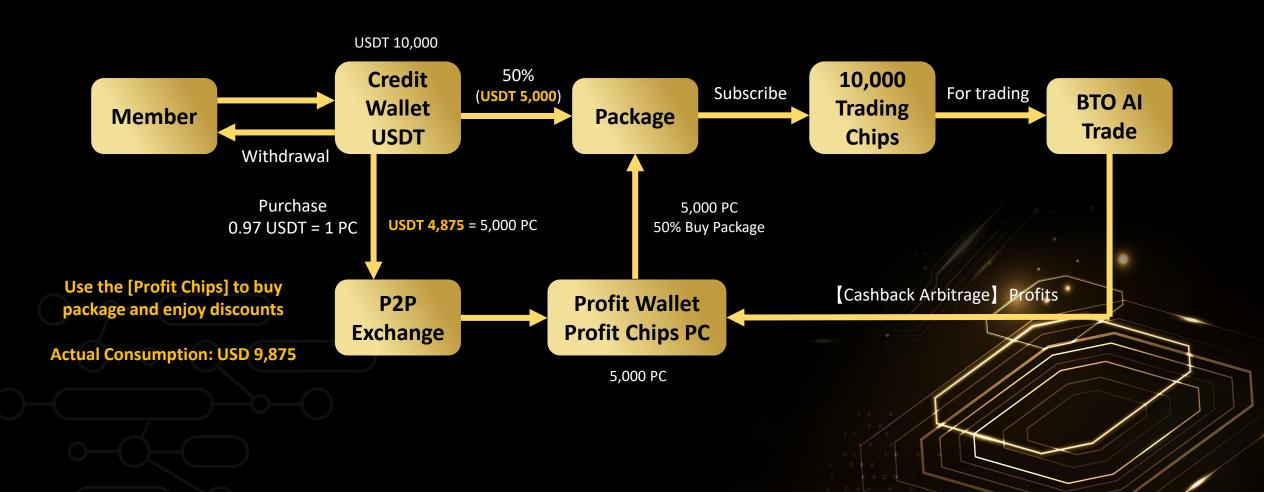
## Sell/Buy Profit Chips (PC)

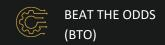


### Buy USD10,000 Package (100% Credit Wallet USDT)



# Purchase USD10,000 package 50% Credit Wallet USDT + 50% Profit Wallet Profit Chips





### RANK BONUS SYSTEM



# Combination of Passive & Active System

- It is necessary to have an active package to get trading profits and bonuses from the Combination of Passive & Active System.
- The maximum return of the package is equal to the same profit/bonus. When you claim the maximum return of your package, it's the end of the package.
- You can choose to reinvest at any time.

Max Return = [Affiliate Bonus] + [Rank Bonus] + [Trading Profit]

You will reach maximum return and profits at a faster rate.

For example, if you buy a \$1000 package, you will get \$1500 by the end of the package.

\$1500 includes the profit from your active affiliate bonus, rank bonus, as well as passive trading profits. It's the end of the package when you reached \$1500. Then you can choose to continue to reinvest.



